


## **Household Garbage Collection Calendar**

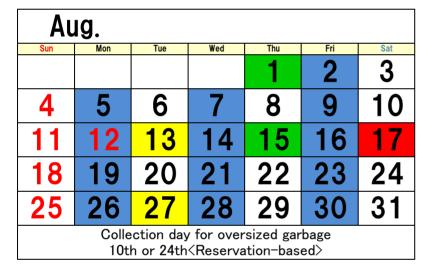
Oosaki & Higashi Area

Please throw your garbage into the designated bags, and put them out at the specified locations by 8am on the morning of collection day (must weigh 10kg or less) To prevent your garbage from scattering , please bind the designated bags on all four sides tightly.

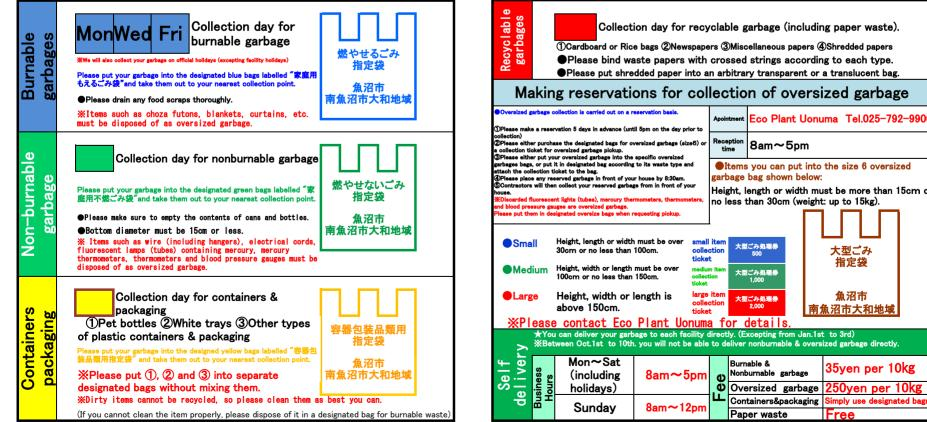


13th or 27th<Reservation-based>





igtaPlease check the garbage sorting/disposal guidebook, and follow the rules to dispose of your garbage properly. or the Ya



0

У.					
Mon	Tue	Wed	Thu	Fri	Sat
			2	3	4
6	7	8	9	10	11
13	14	15	16	17	18
20	21	22	23	24	25
27	28	29	30	31	
	Mon 6 13 20 27	Mon         Tue           6         7           13         14           20         21           27         28	Mon         Tue         Wed           1         1           6         7         8           13         14         15           20         21         22           27         28         29	Mon         Tue         Wed         Thu           1         1         2           6         7         8         9           13         14         15         16           20         21         22         23           27         28         29         30	Mon         Tue         Wed         Thu         Fri           1         1         2         3           6         7         8         9         10           13         14         15         16         17           20         21         22         23         24

11th or 25th<Reservation-based>

Jı	Jul.							
Sun	Mon	Tue	Wed	Thu	Fri	Sat		
	1	2	3	4	5	6		
7	8	9	10	11	12	13		
14	15	16	17	18	19	20		
21	22	23	24	25	26	27		
28	29	30	31					

llection day for oversized garbage 13th or 27th<Reservation-based>



We separate and collect your garbage for free, including ① Used cooking oil, ② Old clothes & fabric, and ③ Disused tableware at the City Hall's Yamato branc tion day 🛛 🛈 Cooking oli (4th Thu of every month, or day before if it's a holiday.) 😨 Old olothes & fabric (Every day excepting when the city hall is closed) Colleo ③ Disused tableware (Every day. excepting if city hall is closed). Reception hours are from 8am to 5pm put your old clothee or fabrice into a t rent or translucent bag tied tightly at the top (weight must be 10kg or less per a bag), and deliver it di

Recyclable garbages	①Cardboard or Rice bags ②Newspape ●Please bind waste papers with	ors ③Misc crossed			
Ma	king reservations for col	lectio	n of oversized garbage		
Oversized garbage collection is carried out on a reservation basis. OPlease make a reservation 5 days in advance (until 5pm on the day prior to collection) OPlease either purchases the designated bags for oversized garbage (size6) or a collection ticket for oversized garbage pickup. OPlease either put your oversized garbage pickup. OPlease either put your oversized garbage into the specific oversized stratese bags, or put it in designated bag coording to its waste type and attach the collection ticket to the bag. OPlease pickes any reserved garbage in front of your houses by 8:30am. Doortractors will then collect your reserved garbage from in front of your house.		Apointment	Eco Plant Uonuma Tel.025-792-9900		
		Reception time	8am~5pm		
		Items you can put into the size 6 oversized garbage bag shown below: Height, length or width must be more than 15cm or			

Inquiry Minamiuonuma City Waste Management Division Tel.782-0339

Eco Plant Uonuma Tel. 025-792-9900

### How to separate your garbage (Yamato Area)

Using a laptop or smartphone, please scan this QR code to learn how to correctly separate & Scan take out your garbage



Please turn to the back page after October.



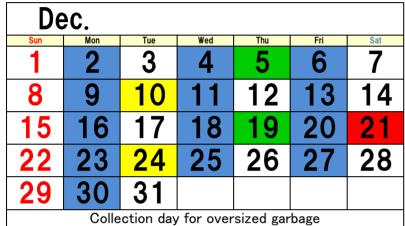
# **Household Garbage Collection Calendar**

Please throw your garbage into the designated bags, and put them out at the specified locations by 8am on the morning of collection day (must weigh 10kg or less)

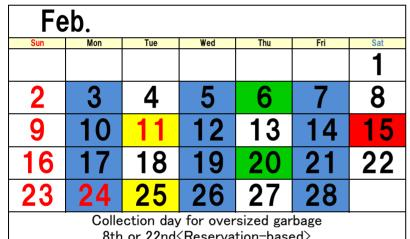
To prevent your garbage from scattering, please bind the designated bags on all four sides tightly

0	ct.	Between Oct.1st to Oct. 10th, nonburnable or oversized garbage cannot be delivered directly to the facility. The collection day for non-burnable garbage will move from Oct. 3rd to Sep. 12th.ad Oct.17th. To Oct.24th.					
Sun	Mon	Tue	Wed	Thu	Fri	Sat	
		1	2	3	4	5	
6	7	8	9	10	11	12	
13	14	15	16	17	18	19	
20	21	22	23	24	25	26	
27	28	29	30	31			
	Collection day for oversized garbage						

12th or 26th<Reservation-based>




14th or 28th<Reservation-based>



8th or 22nd<Reservation-based>

igtaPlease check the garbage sorting/disposal guidebook, and follow the rules to dispose of your garbage properly



Nov.						
Mon	Tue	Wed	Thu	Fri	Sat	
				1	2	
4	5	6	7	8	9	
11	12	13	14	15	16	
18	19	20	21	22	23	
25	26	27	28	29	30	
	4 11 18	Mon Tue	Mon         Tue         Wed           4         5         6           11         12         13           18         19         20	Mon         Tue         Wed         Thu           4         5         6         7           11         12         13         14           18         19         20         21	Mon         Tue         Wed         Thu         Fri           4         5         6         7         8           11         12         13         14         15           18         19         20         21         22	

9th or 23rd<Reservation-based>



Mar. Mon Tue Wed Thu Fri Sat 1 8 4 2 3 5 6 13 9 10 11 12 14 5 17 18 21 22 19 16 20 24 26 27 29 23 25 28 31 Collection day for oversized garbage 30 8th or 22nd<Reservation-based>

0 2 Old clothes & fabric, and 3 Disused table amato branc ay.) ② Old clothes & fabric (Every day exc day ① Co ing oil (4th Thu of every m th, or day before if it's a holi ing when the city hall is closed) 3 Dia ware (Every day, excepting if city hall is closed). Reception hours are from 8am to 5pm ed tab

Inquiry Minamiuonuma City Waste Management Division Tel.782-0339 Eco Plant Uonuma Tel. 025-792-9900

#### How to separate your garbage (Yamato Area)

Using a laptop or smartphone, please scan this  $Minamiuonuma\,\text{city}\,$  Garbage policy QR code to learn how to correctly separate &Scan take out your garbage.

